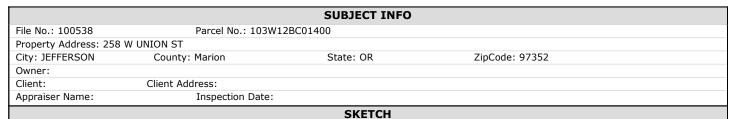
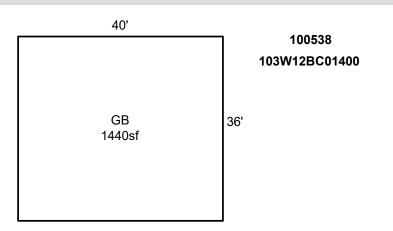
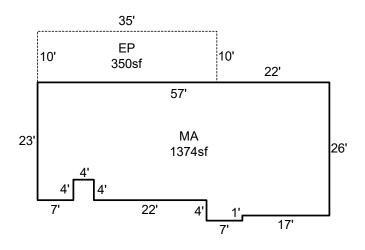
SKETCH/AREA TABLE ADDENDUM







Sketch by ApexSketch

AREA CALCULATIONS SUMMARY						COMMENT TABLE 1	
Code	Description	Factor	Net Size	Perimeter	Net Totals	DRAWN BY PST 1/26/09	
GBA	GB	1.0	1440.0	152.0	1440.0	Updated by AE 3.18.25	
GLA	MA	1.0	1374.0	176.0	1374.0		
P/P	EP	1.0	350.0	90.0	350.0		
						COMMENT TABLE 2	COMMENT TABLE 3
	Net LIVABLE	cnt	1	(rounded)	1,374		
	Net BUILDING	cnt	1	(rounded)	1,440		
						•	